

Technical Specifications

Halifax Playhouse and Halifax Thespians Ltd cannot be held responsible for any costs incurred due to information, assumptions, or omissions from this document. It is the responsibility of the visiting company to check with the Stage Director (Ged Marescaux) for availability of equipment and critical dimensions.

The Playhouse is a volunteer-run theatre and does not employ any technical staff. We are unable to provide lighting or sound technicians for hires.

A Duty Stage Manager will be present for the duration of the hire to facilitate get in build and strike. The Playhouse does not provide assistance with loading and unloading of sets or equipment.

The Playhouse expect all visitors and hirers to abide by the in-house rules and procedures:

- Stage Rules
- Flying Gallery Rules
- Show Stop Procedure
- Dressing Room Etiquette
- Backstage Etiquette

All of which are posted Stage Side and backstage but can be made available upon request.



Contents

Contacts	3
Seating Capacity	3
Stage Dimensions	3
Flying and Rigging	
Main Stage	4
Studio Bar	4
Access Equipment	4
Access & Get In	
Load In	5
Access Facilities for Users with Disabilities	5
Lighting	
Desk	6
Dimmers	6
Lantern Stock	6
Supplementary Power Supplies	7
Sound	
Main House PA	8
Sound Desks	8
Playback	8
Communications	8
Supplementary Power	9
Masking	10
Staging	10
Backstage Facilities	
Green Room	11
Dressing Rooms	11
How to find Us	11
Parking	11
Appendix i – Hanging Plots – Blank	12
Appendix ii – Plans	
Main Stage	13
Lighting Positions	14
Channel Listings	15
Seating Layout	16
Appendix iii – Hire Charges	17



Contacts

Title	Name	Phone	Email
Business Manager	Julie Johnston		business@halifaxplayhouse.org.uk
Stage Director	Ged Marescaux	07715 363662	stage@halifaxplayhouse.org.uk
Halifax Playhouse	Theatre Box	Phone: 01422	boxoffice@halifaxplayhouse.org.uk
King Cross Street	Office	365998	
Halifax		Text: 07784	
HX1 2SH		296340	

Seating Capacity

Maximum Seating Capacities

Main Auditorium

241 seated plus 2 wheelchair spaces

Please note:

- o 2 of the 241 are carer seats for wheelchair users.
- o That the maximum capacity will be reduced if:
 - Box A or Box B is used as Sound and Lighting operating position.
 - an orchestra pit is used (this will result in Row C (front row) being removed from sale.

Studio Bar for Productions 50 seated (in a standard theatre style)

Please note the capacity will be reduced if a different theatre style is used.

Stage Dimensions

Depth (front of stage to rear wall) 6.94m

Width (onstage edge of SL trapdoor to onstage edge of SR trapdoor) 8.77m Width (SL rear door to SR rear door) 8.9m

Proscenium arch Height 3.55m Width 7.99m

Dock doors approx. 2m lift from pavement, width of opening approx. 1.3m.

Approx 5m flying clearance (roof to top of proscenium)

A rear stage crossover is available under the stage but there is no permanent crossover on stage.



Flying & Rigging

Main Stage

- 11 x 3 hemp flying bars max safe working load (inc bar) 120kgs.
- 2 x hand winch bars (bar 4 and 8 on current stage plan) max safe working load (inc bar) 250kgs.
- 3 x hand winch LX bars max safe working load (inc bar) 250kgs.
- 1 x counterweight flying bar House Curtain

There are no additional rigging points

Studio Bar

- 3 fixed LX bars
- 3 further fixed bars which can be used for lighting (utilising extension cables)

There are no flying bars or additional rigging points.

Access Equipment

- 1 large and 1 medium combination Zargees.
- 1 large A frame ladder
- 2 small A frame ladders



Access & Get In

Load In

Main Theatre

Hanover Street get in.

Direct access to the Stage Left wing and Stage is via dock doors above street level requiring an approximate lift of 2m from the street level. Practical access width of dock doors is approximately 1.3m

Additional access through double doors leading into the rear of the auditorium with a right turn and via 4 steps.

Ramp access is also available via foyer doors.

Studio Bar Get in.

Access is via the café emergency exit located in Hanover Street Car Park via standard single doorways and a flight of stairs (not suitable for large items of scenery).

Access Facilities for Users with Disabilities

Main Auditorium

Ramp access is via the Hanover Street entrance.

We have 2 wheelchair spaces, with 1 allocated carer seat per wheelchair space.

There is no wheelchair access to the stage or backstage areas.

Toilets

There is one disabled toilet located in the main foyer.

Studio Bar

There is no wheelchair access to the Studio Bar



Lighting

Main House

Desk

Zero88 Orb XF Control Desk

Dimmers

4 x Stand LD90

Lantern Stock

Please note stock list is subject to change, and that use of our follow spots incurs an extra charge.

Fixture	Count	Fixture	Count
CCT Minuet Batten	5	Parcan Black	15
CCT Minuet Ground	6	Parcan Silver	6
Flood			
CCT Minuet PC	16	Pulse birdie 50w/240v	4
CCT Minuet Profile	4	Strand Cantata F	9
CCT Silhouette	2	Strand Coda flood	4
CCT Starlette 1000 FR	3	Strand Harmony F	1
CCT Starlette 1000 PC	2	Strand Quartet F	10
Chauvet DJ 120	2	Strand Quartet P	8
CCT Turbo 28/58	2	Strand SL 15/32	6
LITO 250TN	1	Strand SL 23/50	6
PAR 56 Silver 8		Velleman Birdie	2
		50w/240v	

We carry a modest selection of Lee filters, gobos and holders of various sizes. Irises

DMX distribution has limited breakouts. Control Room Box B Below the Stage

Studio Bar

Desk

Strand Mini 2+

There are 12 channels in total split over 2 bars. There is no DMX in the Bar



Supplementary Power

Stage

63amp socket located on Stage Left Fly Floor crossover (approximately 5m to 6m from the stage floor)

15-amp independent sockets located (see lighting location plan)

- 2 sockets SL Fly Gallery
- 2 sockets SR Fly Galley
- 1 socket Pros Arch
- 2 sockets Spot Bar Gallery
- 1 socket SL Rear Pearch (auditorium)
- 1 socket SR Rear Pearch (auditorium)
- 1 socket Centre Pros Arch lighting bar (below control room window)
- 1 socket SL end of LX1 (not currently shown on plan)
- 1 socket SR end of LX1 (not currently shown on plan)

All Independent sockets on/off switches are located in the Control Room

There are no 15amp independent sockets in the studio bar.

See Sound section for 13amp sockets.



Sound

Main House PA

Turbosound TQ310 full range speakers

1 mounted either side of the Proscenium Arch

1 mounted Stage Left and Stage Right at the rear of the main auditorium.

1 mounted Stage Left and Stage Right at the rear of the stage.

(six speakers in total)

Turbosound TQ115 bass speakers

1 Stage left and Stage Right under the front of the stage. (two speakers in total)

In fill Speakers

1 Stage Left and Stage Right at the rear of the alcove. (Two speakers in total

MC2 T1500 amplifiers

12 mic/audio lines from the stage to the control room

1 to 4 Stage left in front of the proscenium arch.

5 to 8 Stage Right behind the proscenium arch.

9 to 12 Stage Left Fly Gallery

Desks

Allen & Heath QU16 Soundcraft Spirit FX 12 channel mixer Behringer 4 channel mixer

Playback

Show Cue Systems sound control software.

Communications

Tecpro Communications wired system – Main Stage/Flys/Control Room/ Boxes Motorola TLKR T82 Extreme Walkie-Talkies Show Relay to all areas of theatre.

Digital Paging System
Assisted Hearing Systems in Main Auditorium and Studio Bar



Supplementary Power

Stage

13amp Sockets located:

- 1 double socket SL Pros arch
- 1 double socket SR Pros Arch
- 2 double Socket SL Wing wall
- 1 double socket SR Wing Wall
- 1 double socket SL rear wall
- 1 double socket SR rear wall
- 1 double socket SL SM desk

There are in addition,

3 single 13amp floor sockets located in front of the stage for use when an "orchestra pit" is in place. Single 13am sockets 1 in front of each box (external of the box)

Studio Bar

13amp sockets

6 double sockets located around the outside of the room.

1 single socket SR of raised performance area

Please note that the 13amp sockets are on a 16amp breaker and it is the responsibility of the hirer to ensure their equipment does not trip the breaker.

The Halifax Playhouse and Halifax Thespians accept no responsibility for hirers overloading the breaker with excessive/faulty equipment.



Masking

We have black masking consisting of Serge legs Twill Borders 1 set of black tabs

Staging

Rostra Six 2m x 1m Two 1m x 1m

We also stock various size legs for the rostra (wooden for shorter heights and metal for higher heights (please contact stage@halifaxplayhouse.org with your requirements prior to get in to ensure we have the height you require).

The stage can be extended by 1m using four 2m x 1m rostra (if this in place then an "orchestra pit" cannot be utilised.

Rigging

We have a modest stock of

Flying wires Flying irons Strops Shackles

(Please contact stage@halifaxplayhouse.org.uk with your requirements prior to get in to ensure we have what you need and that the weight being flown does not exceed the maximum allowed)



Backstage Facilities

Green Room

The green room has tea/coffee making facilities and a fridge. (We recommend that you bring your own tea, coffee and milk etc. as we don't supply these as a matter of course).

Dressing Rooms

There are 2 dedicated dressing rooms:

Dressing room one – designed to accommodate 8 people. Dressing room two – designed to accommodate 7 people.

The green room is also fitted out with mirrors and lights designed to accommodate 7 persons.

The café can be utilised as a dressing room with prior agreement, but does not have specialised mirrors, lights, or clothes rails etc.

The Maximum number of cast that can be accommodated on stage and backstage is 35.

How To Find Us

Halifax Playhouse

King Cross Street Halifax HX1 2SH

Halifax Playhouse - Google Maps

Parking

Pay and Display 8am to 18:00 Monday to Saturday Hanover Street (on street) King Cross Street (on street below theatre) High Street Car Park Hanover Street Car Park

Hanover Street and King Cross Street Car parks are £1 all day on a Saturday.

King Cross Street (on street opposite the Playhouse and above bus stop - 2 hours free)



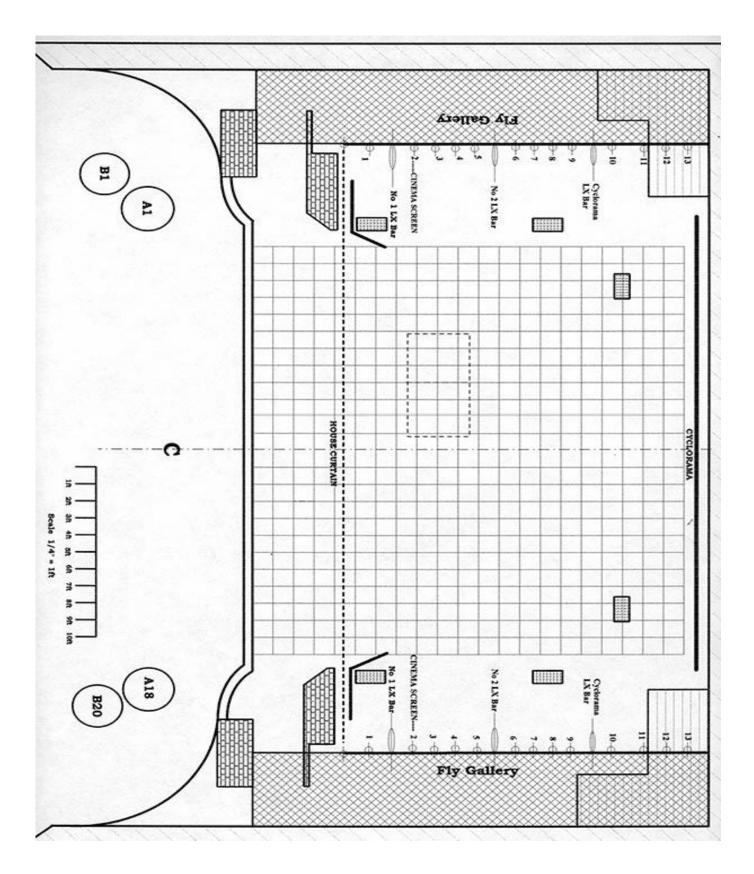
Appendix i

Hanging Plot Blank


Bar No	Distance from Pros Arch	Notes
Counter weight Bar		House Tabs (Red Velvet)
1		
LX1		Winch Bar
2		
3		
4		Winch Bar
5		
LX2		Winch Bar
6		
7		
8		Winch Bar
9		
LX3		Winch Bar/ Cyc Floods
10		
11		
12		
13		
Cyclorama (permanent frame)		Winch Bar



Appendix ii



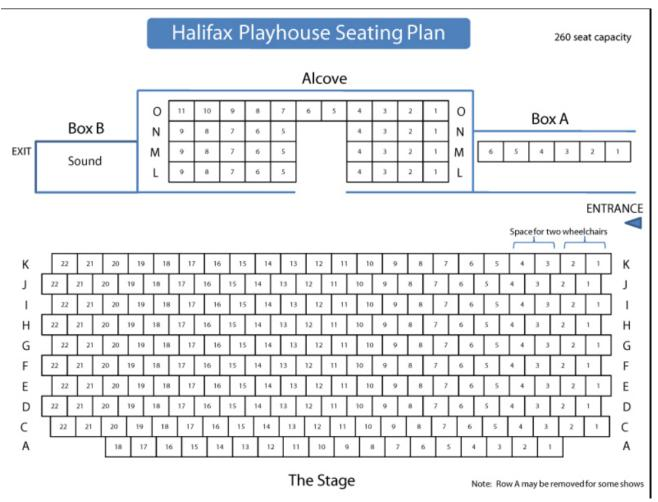






	1		1	37	
	2			38	
	3		L X 1 B A R	39	
	4			40	
	5			41	
	6			42	
	7			43	
)	8			44	
	9			45	
	10			46	
	11			47	
	12			48	
	13			40	
	14			49	
)	15			50 51	
	16			52	
	17		L X	53	
	18		2	54	
	19			55	
	20		B A	56	
	21		A R	57	
	22			58	
1	23				
	24			59	
	25		C Y C	60	
	26		C	61	
	27		В	62	
	28		_ A _ R	63	
	29			64	
	30				
		AS:			





Row A no longer exists

Box B has 3 seats available if using Box A for Sound/Lighting control

Lighting and Sound Control Room is located above the Alcove (accessed from the foyer)



Appendix iii - Hire Charges

HALIFAX PLAYHOL				CK WVERING CITE
ALL MAIN HOUSE HIRES INCLUDE 4 FLATS + 4 ROSTRA O Main House	OK COMBINA	ATION,AND FU	LL SET OF BLA	ICK WIASKING CUR
Theatre hire - per performance/Screening	£450.00	(ner 4 hour s	ession: 9-1; 1	-5: 6-10 30)
Theatre hire - per matinee	£350.00	- 11	ession: 9-1; 1	
Theatre hire - per rehearsal	£50.00	per hour	23.011.3 1, 1	3, 0 10.30,
Access for building/Get In/get Out - day	£40.00	per hour		
Access for building/Get In/Get Out - evening	£40.00	per hour		
Access for building/Get In/Get Out from 12 midnight	£60.00	per hour		
Studio	100.00	permour		
Hire of Studio for performance	£140.00	per performa	ince	
Hire of Studio for rehearsal	£60.00	per rehearsa		
Hire of Bar/Studio as venue	£30.00	per hour		
Carlton Rooms	130.00	permour		
Hire of Carlton (when available)	£20.00	per hour		
Publicity	223.00	per mour		
posters for external backlit V board N/A for 1 night hires	At cost	AS PER ALIRA	PRINT CHGS	
Equipment Hire	Per Week	Per Day		
Damages will be charged at cost of replacement	T CT TTCCK	. c. zu,		
Stage				
Flats per week	£20.00	£20.00		
Rostra (2m x1m or 1m x1m) per deck per week	£20.00	£20.00		
Gauze, (Black or Cream)	£50.00	£50.00		
Tabs (Black or Blue)	£50.00	£50.00		
Special Effects				
Look Solutions 2.1 Haze Generator	£45.00	£15.00		
Jem ZR35 Fog Machine	£45.00	£15.00		
Le Maitre Pyro master station 2 way	£12.00	£4.00		
Le Maitre Pyro Pod angled	£9.00	£3.00		
Le Maitre Pyro pod flat	£3.00	£1.00		
Mirror Ball	£12.00	£4.00		
Lighting/Video				
Spotlight	£60.00	£15.00		
Cannon multimedia LV-7225 projector	£90.00	£45.00		
Dell 2300MP projector	£90.00	£45.00		
Epson EB-675W-WXGA Ultra short throw projector	£90.00	£45.00		
Panasonic PT-RZ570 Laser Projector	£150.00	£75.00		
Sound				
Hire of handheld radio mic (inc receiver)	£75.00	£27.00		
Hire of lapel mic (inc belt pack and receiver)	£56.00	£28.00		
Hire of hand held cabled mic	£15.00	£5.00		
Hire of electric piano	£60.00	£60.00		
Hire of furniture, costume, props and other lighting		- but deposit fo	or estimated v	alue to be
equipment not mentioned above	_	rity for period		
Technicians Light/Sound/Follow spot operator	Unfortunate	ely we are una	ble to provid	e these
All prices subject to VAT at 20%				
"Hire of materials and equipment not detailed above ma	v be possible	e – price on ap	olication."	